

Office of Institutional Research

### **GRAD Act**

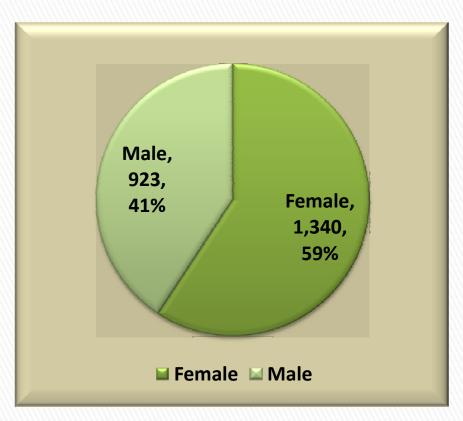
#### Fall 2010 Cohort

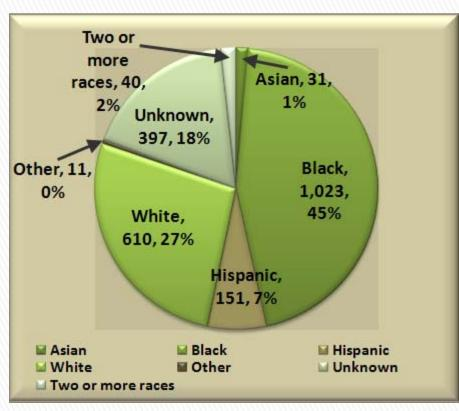
as of Fall 2011

# Fall 2010 GRAD Act Cohort

First time,
full time
associate degree seeking
students
2,263

# Student Demographics

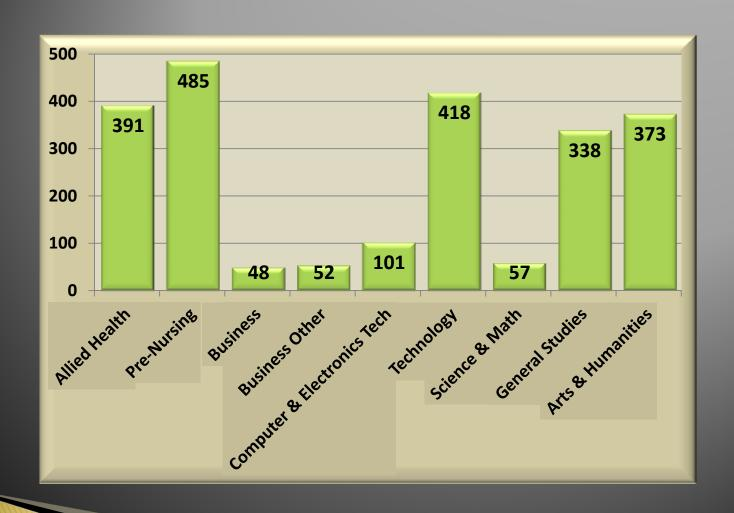




Gender

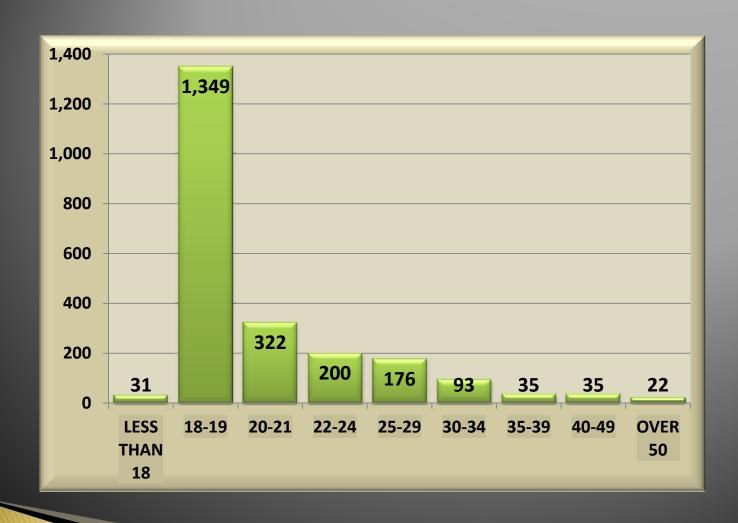
Ethnicity

# Student Demographics Student Major





# Student Demographics Age Group



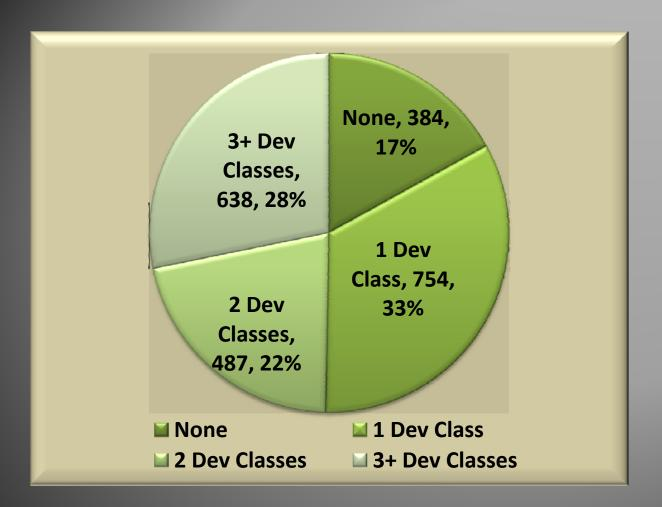


#### Student Demographics





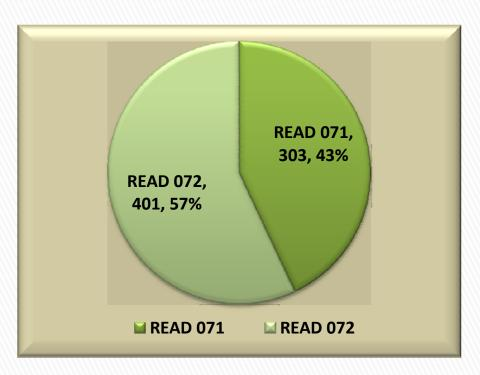





#### Developmental Status

83 % are in at least 1 developmental class, 28% are in 3 or more


## Developmental Level





57% are in highest Developmental Reading 75% are in the highest Developmental English

#### Developmental Level

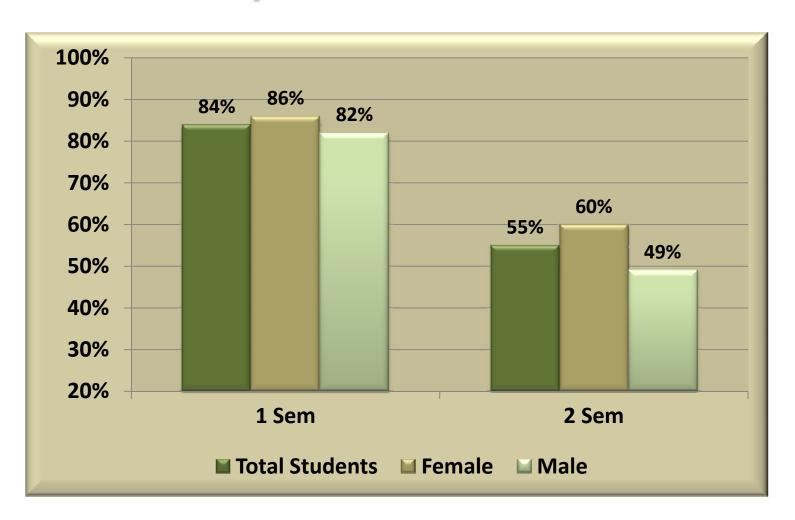


Math – 71% are in the lowest Developmental Math

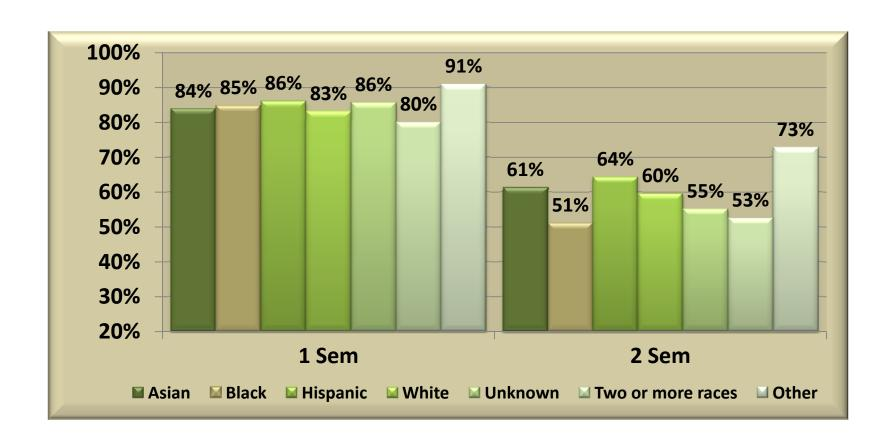
# Retention

```
Fall 2010 to Spring 2011 - 84.5%
Fall 2010 to Fall 2011 - 55.2%
```

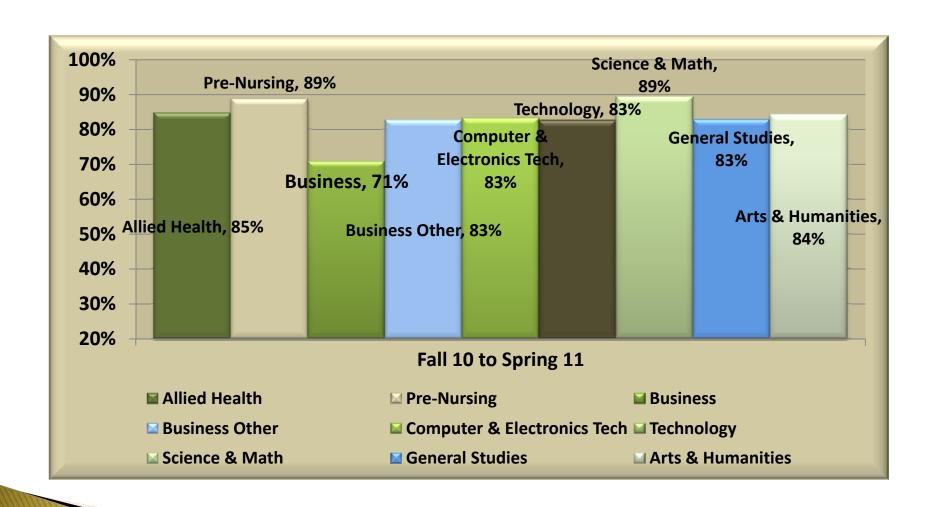
#### Retention by Gender - thru Fall 2011



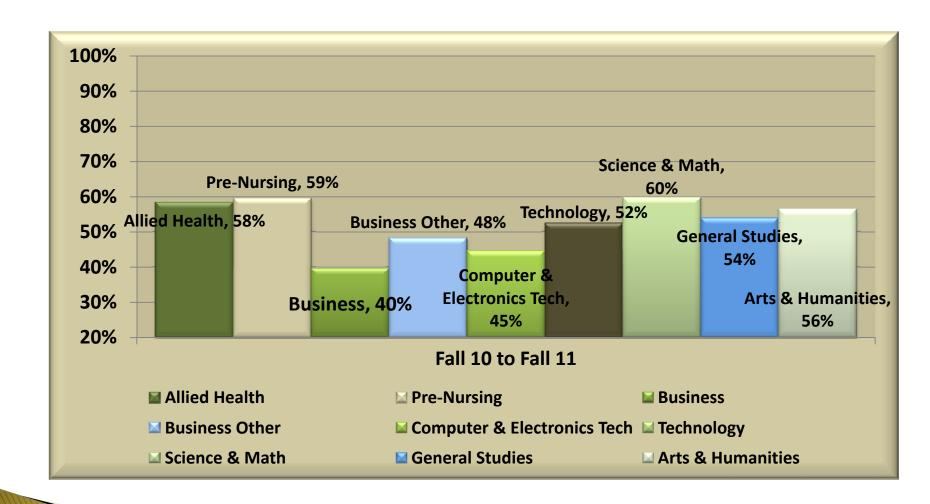
# Retention by Ethnicity Fall to Spring (1sem) & Fall to Fall (2sem)



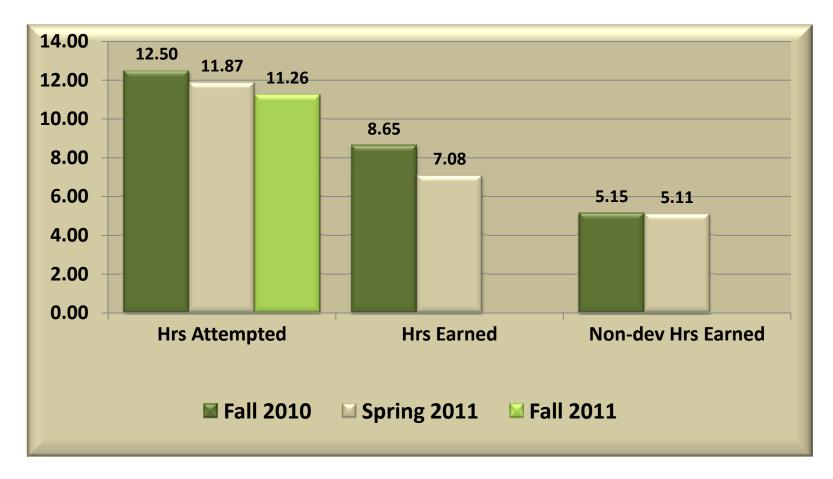
## Retention by Major



### Retention by Major

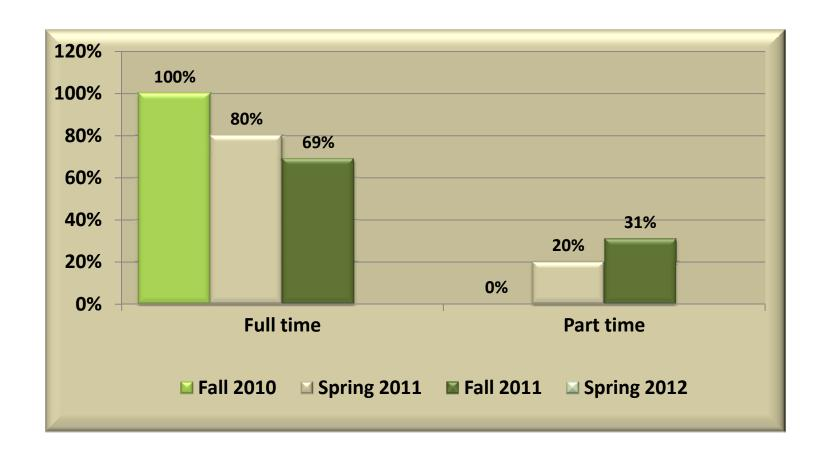


#### Average Credits Attempted & Earned



The average number of hours attempted decreases slightly in the second semester. The average number of credits earned, however, drops significantly, making the second semester a critical semester for students.

#### **Enrollment Status of Students**



## (Pre)Nursing Majors

- Fall 2010 485 FTFT Nursing majors
- Fall 2011 288 are still enrolled
- 0 are taking Nursing classes
- 221 are still majoring in Nursing
- 9 changed to Practical Nursing
- 31 changed to other Allied Health Majors
- 27 changed to other DCC majors
- 4 students in Fall 2010 cohort have changed their major to Nursing

# Allied Health Majors

- Fall 2010 391 Allied Health majors
- Fall 2011 228 are still enrolled
- 19 have been accepted into programs
- 206 are still majoring in Allied Health
- 1 changed to Practical Nursing
- 4 changed to Nursing Majors
- 17 changed to other DCC majors

#### Fall 2010 as of Fall 2011

- Fall 2010 2,263
- Fall 2011 1,250 still enrolled
- 1,047 (83%) are still taking developmental classes
- 608 (49%) are enrolled in more than 1 developmental class

#### GRS

- 2,263 FTFT DS students
- 48 students graduating in 150% of normal time = 2.1 GRS
- 57 students graduating in 150% of normal time = 2.5 GRS
- 64 students graduating in 150% of normal time = 2.8 GRS
- 70 students graduating in 150% of normal time = 3.1 GRS